
## 1 <sup>1</sup>/<sub>2</sub>" Snap Lock Panel

## PRODUCT DESCRIPTION

- · Architectural Standing Seam Metal Roofing System
- Ideal for residential and commercial applications
- Specially designed clip allows thermal movement
- Tested panel for rated assemblies achieves higher performance levels

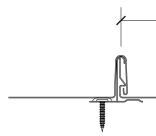
1-1/2" Snap Lock Panel; max width 15.39"; Snap Lock Seam fastened with (2) #10-12 x 1" long No. 2 Phillips drive pancake head, wood screws; One Part Clip Assembly SL150R Clip fastening metal to panel to minimum 15/32" plywood decking; maximum 24" clip spacing; Panel Rollformer: Schlebach Quadro-Plus Rollformer; Maximum Allowable Roof Uplift Pressure (steel): -86.0 psf Main Field @ 24" Clip Spacing; Perimeter Pressure -108.5 at 12" Clip Spacing; Corner Pressure -116.0 psf @ 6" Clip Spacing; Oil Canning is a characteristic of light gauge architectural metals and is not a flaw and therefore is not a cause for rejection.

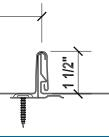




www.sentrigard.com







## **DESIGN INFORMATION**

- Minimum Slope = 1-1/2":12"
- Actual Panel Width: 15.39" from 20" Coil
- · Solid Substrate Required
- Architectural, Hydrokinetic Panel
- Snap Seam No Field Seaming Required
- 24 and 26 Gauge Galvalume®
- .032" Aluminum
- · 16oz Copper
- 30 Year Finish Warranty on Kynar 500 Finish
- · Weather Tight Warranty Available
- · Underlayment Required



## **TEST REPORT SUMMARY**

- Miami Dade Building Code Compliance Approved
- Florida Building Code 2020
- Chapter 15: Roof Assemblies
- Section 1504.3.2; 1505.3; 1507.4
- · Chapter 16: Structural Design
- · Chapter 22: Steel; Section 2209 Cold Form Steel
- Chapter 23: Wood
- Testing per TAS 125-03 Std. Requirements for Metal Roof Systems
- Test Assembly #6 by Underwriters Laboratory for:
  - a) UL 580-94, per FBC, Uplift Resistance of Roof Assemblies
  - b) UL 1897-98, per FBC, Uplift Tests for Roof Covering Systems
- Testing per TAS 100 Wind Driven Rain Test
- FPA #9860.11 HVHZ 24ga
- M-D NOA #19-0722.06 HVHZ 24ga